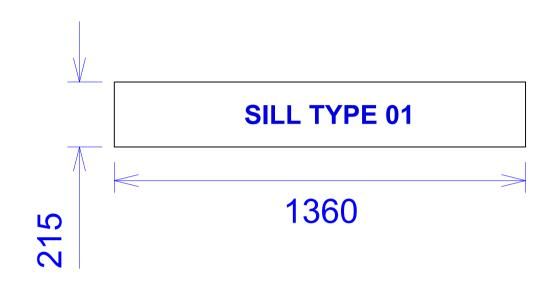
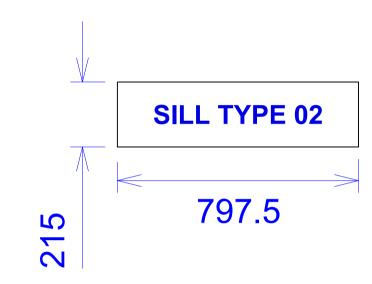


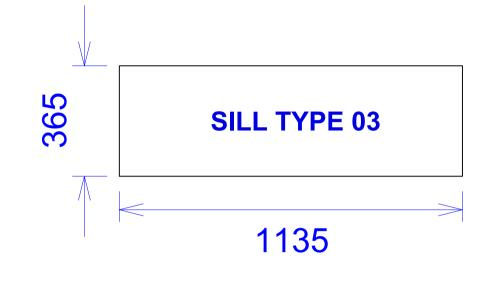
# HEAD TYPE 02 1585

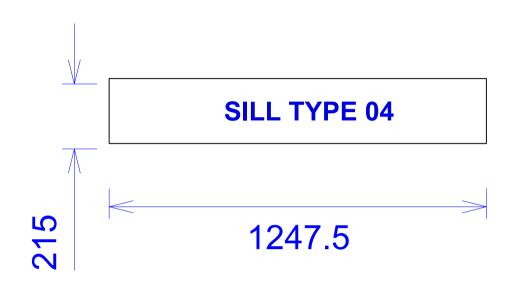
## Cast Stone Window Head Types - Elevation

Proposed - Scale 1:100 @ A3





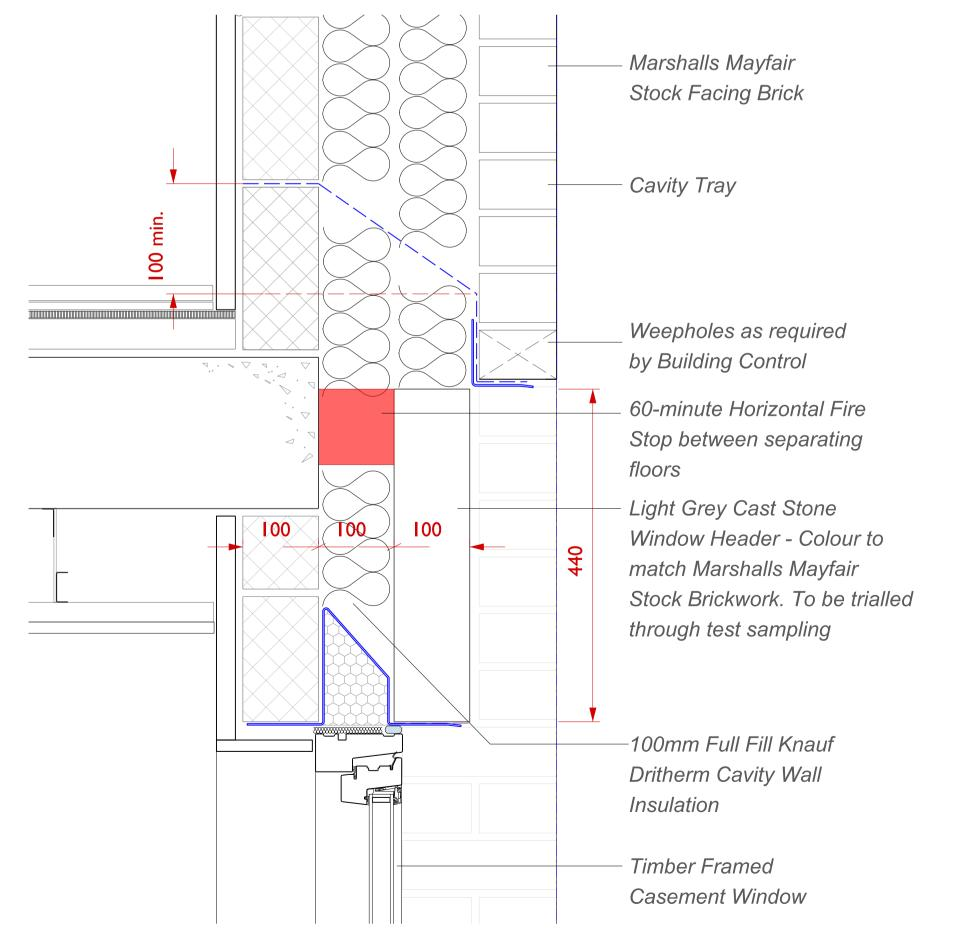




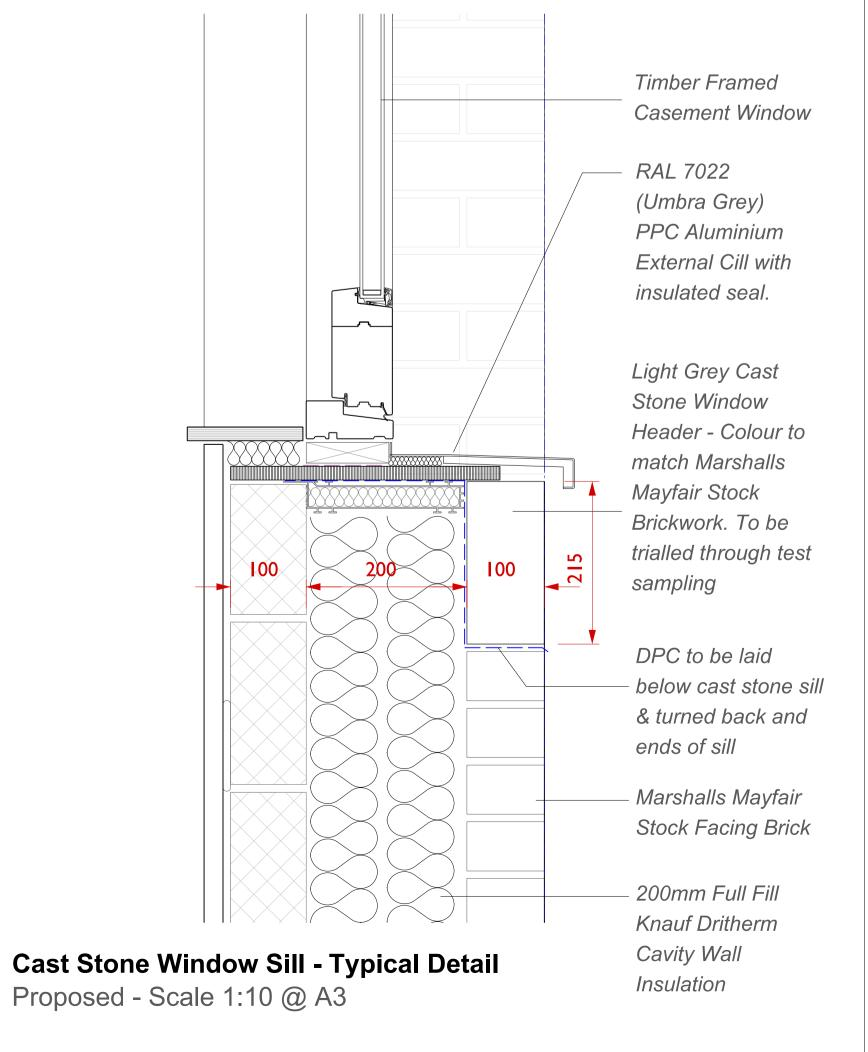
# **Cast Stone Window Sill Types - Elevation**

Proposed - Scale 1:25 @ A3

Window Head & Sill Schedule	
Reference	Quantity
Window Head Type 01	12
Window Head Type 02	01
Window Sill Type 01	08
Window Sill Type 02	12
Window Sill Type 03	02
Window Sill Type 04	03



Cast Stone Window Header - Typical Detail Proposed - Scale 1:10 @ A3



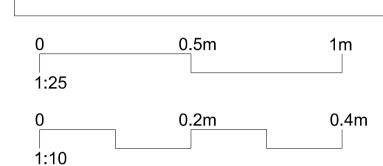


NOTES

This drawing is not to be scaled for anything other than planning purposes only. It is not to be used for building regulations or construction purposes. All dimensions are to be confirmed on site. Architect to be informed of any discrepancies before any action is taken. This drawing is copyright © Smith & Newton Architects Ltd.

REV DATE BY - CK

00 17.05.24 AA CS WIP Issue
01 20.05.24 AA CS WIP Issue



DRAWING LEGEND

# DRAFT

REFER TO S&NA ELEVATION DRAWINGS FOR WINDOW HEADER & SILL POSITIONING.

TO BE READ IN CONJUCTION WITH S&NA EXTERNAL WINDOW & DOOR SCHEDULE 0800-04-9020

### SMITH & NEWTON ARCHITECTS

A 9 Shepherd's Lane, Homerton, London E9 6JJ
T +44 (0)20 8520 3867
E info@smith-newton.com
W www.smith-newton.com

RIBA CHARTERED PRACTICE

Project
Eddystone Road

Site Address
39-43 Eddystone Ro
Lewisham
London SE4 2DE

Drawing Title

Window Heads & Window Sills
Typical Details & Schedule - Proposed

Status TENDER Scale(s) at A3
As Noted

Revision

01

Drawing Reference 0800-04-0830